The influence of the 1997–99 El Niño Southern Oscillation on extratropical baroclinic life cycles over the eastern North Pacific

By M. A. SHAPIRO^{1*}, H. WERNLI², N. A. BOND³ and R. LANGLAND⁴

¹National Oceanic and Atmospheric Administration, USA
²Institute for Atmospheric Science, Switzerland
³Joint Institute for the Study of the Atmosphere and Ocean, USA
⁴Naval Research Laboratory, USA

(Received 6 March 2000; revised 19 September 2000)

SUMMARY

The El Niño Southern Oscillation (ENSO) strongly influences the interannual and seasonal atmospheric circulation over the North Pacific. The present study shows that the meridional displacement of the time-mean upper-level jet associated with ENSO modulates the time-mean barotropic (meridional) wind shear over the central and eastern North Pacific storm track. Earlier theoretical and observational studies established the influence of barotropic wind shear on the life cycles of extratropical cyclones and their upper-level potential vorticity (PV) waves. The present study suggests that differences in the time-mean flow associated with the 1997–99 ENSO cycle had a similar impact on tropopause PV structure, meridional eddy fluxes of momentum and temperature, and predictability.

KEYWORDS: Baroclinic waves El Niño Potential vorticity

1. INTRODUCTION AND BACKGROUND

The North Pacific wintertime atmospheric circulation is known to respond to the variations in the tropical Pacific atmosphere–ocean climate system, especially to the El Niño Southern Oscillation (ENSO). As reviewed by Trenberth *et al.* (1998), past research on the impacts of ENSO on the extratropics has focused mostly on seasonal-mean phenomena, such as geopotential-height anomalies, shifts in mid-latitude storm tracks, and their impacts on precipitation and surface temperature. The ability to anticipate these impacts provides much, if not most, of our present skill in seasonal weather prediction over many parts of the world (e.g. Barnston and Smith 1996). By comparison, the influence of ENSO on the life cycles of individual extratropical baroclinic disturbances and their attendant PV structures, fronts, and precipitation has received less attention. An exception is provided by Barsugli *et al.* (1999) in a study of the effects of the 1997–98 El Niño on three severe weather events. We begin by reviewing the impact of ENSO on the extratropical seasonal circulation, followed by a discussion of earlier studies on the influence of variations in planetary-scale flows on baroclinic life cycles.

(a) ENSO signatures

The impact of ENSO on the time-mean extratropical atmospheric circulation is reasonably well understood. Anomalies in tropical deep convection associated with ENSO modulate the Hadley circulation, with consequent effects on the strength and location of the subtropical jet stream (Bjerknes 1969). Modulations of the local meridional (Hadley) circulation are also manifested as anomalies in upper-tropospheric subtropical divergence. This divergence, in the presence of the background vorticity gradient, represents a source for Rossby wave propagation into higher latitudes (e.g. Sardeshmukh and Hoskins 1988). The links between ENSO and the wintertime North Pacific and North America circulation are quite strong and account for the substantial correlations found between ENSO and preferred modes of large-scale extratropical variability, such

^{*} Corresponding author: NCAR, PO Box 3000, Boulder, CO 80307 USA. e-mail: mshapiro@ncar.ucar.edu

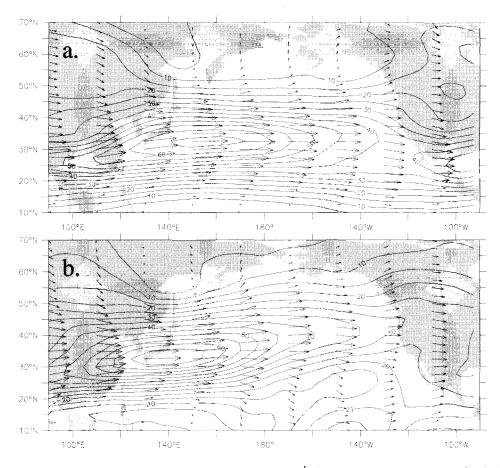


Figure 1. January–March time-mean 250 mb wind speed (m s⁻¹, lines) and vectors (arrows): (a) for the El Niño year 1998; (b) for the La Niña year 1999 (National Atmospheric and Oceanic Administration–Cooperative Institute for Research in Environmental Science/Climate Diagnostic Center).

as the Pacific-North American (PNA) pattern (Horel and Wallace 1981). One of the most robust signals of ENSO is its modulation of the intensity and position of the seasonal time-mean upper-level jet stream over the eastern North Pacific. This variation in the time-mean flow occurs north of the region of maximum amplitude in the ENSO tropical precipitation signal. This flow characteristic is illustrated in the 250 mb wind-velocity analysis for the most recent ENSO (Fig. 1). The salient feature in Fig. 1 is the strengthening and southward displacement of the jet, east of the date line, during the El Niño of 1998 (Fig. 1(a)) and its weakening and northward displacement during the La Niña of 1999 (Fig. 1(b)), as compared with the climatological mean (not shown). For future reference, we draw attention to these differences in time-mean flows for El Niño, 1998, and La Niña, 1999, were representative of composites based on the last seven El Niños and six La Niñas (not shown). We consider the influence of these variations in meridional shear on baroclinic life cycles in section 2.

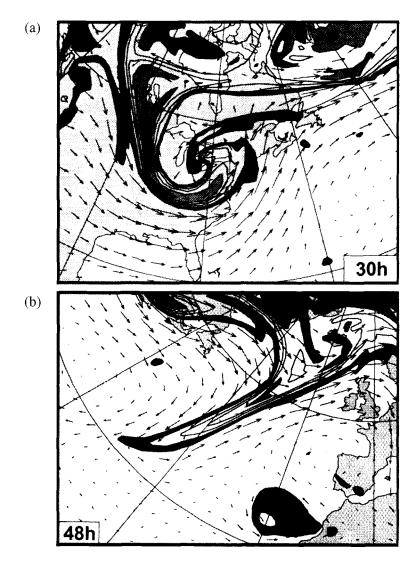


Figure 2. Potential vorticity (shaded at 1 potential-vorticity-unit (PVU) intervals, black; 1–2 PVU) and wind vectors: (a) 1800 UTC 26 January 1978 at 310 K; (b) 1200 UTC 29 January 1994 at 315 K isentropic surface (Simmons 1999).

(b) Planetary-scale influences

The influence of planetary-scale meridional shear on the life cycles of extratropical cyclones was first shown through numerical simulations of idealized atmospheres (e.g. Hoskins 1990; Davies *et al.* 1991; Thorncroft *et al.* 1993). These studies revealed that the evolution of idealized cyclones (anticyclones) and their associated fronts, upper-level PV, and eddy fluxes of heat and momentum is sensitive to a small meridional barotropic wind-shear component superimposed upon an otherwise symmetric zonal basic-state flow. Cyclones evolving in a non-sheared environment were referred to as Life Cycle 1 (LC1); those evolving in a cyclonically sheared environment were referred to as Life Cycle 2 (LC2). Shapiro *et al.* (1999) extended this dynamical perspective to the analysis of simulations of actual baroclinic life cycles. The observed LC1 baroclinic developments evolved beneath the core of the upper jet, while LC2

developments occurred on the cyclonic-shear side of the upper jet. Simmons (1999) presented representative examples of the upper-level PV wave structure associated with the two contrasting life cycles (Fig. 2). The typical LC2 PV structure (Fig. 2(a)) is characterized by forward (cyclonic) PV roll up, whereas rearward (anticyclonic) wave breaking and filamentation are evident in the LC1 example (Fig. 2(b)). We have previously noted the substantial differences in the environmental time-mean upper-level flow and its associated meridional shear over the eastern Pacific during different phases of ENSO (Fig. 1). Might we therefore anticipate ENSO modulation of the character of baroclinic life cycles over the eastern North Pacific? It is this question that is addressed in this study.

2. Time-mean flow influences on baroclinic life cycles during the 1997–99 ENSO

One of the strongest El Niños on record occurred during 1997–98. In anticipation of potentially extreme El Niño related storms and associated flooding along the western US coastal zone during the winter of 1998, the National Oceanic and Atmospheric Administration (NOAA), Office of Naval Research, and US Air Force Reserve 53rd Weather Reconnaissance Wing provided support for the North Pacific Experiment (NORPEX) (Langland *et al.* 1999). NORPEX deployed targeted dropwindsondes over the eastern North Pacific in order to improve 1–3-day forecasts and warnings for landfalling storms. These targeted observations were continued during the 1999 La Niña under the NOAA Environmental Modeling Center's Winter Storm Reconnaissance Program (WSRP) (Toth *et al.* 2000). It was the authors' involvement in these targeted observing programs that stimulated their present interest in investigating ENSO modulation of individual extratropical weather systems.

(a) Jet-stream time-mean meridional structure

We now present time-mean meridional cross-sections across the eastern North Pacific upper-level jet stream for January-February 1998 and 1999. Figure 3 shows cross sections of zonal wind, potential temperature, and PV tropopause at 130°W. This longitude is the typical location of the maximum ENSO-related anomalies in the jet. The key features during the 1998 El Niño (Fig. 3(a)) were the \sim 50 m s⁻¹ 200 mb jet core at 30°N and the zone of cyclonic meridional shear between 35 and 55°N that extends from the stratosphere to the ocean. During the 1999 La Niña (Fig. 3(b)), there was a weaker $(\sim 30 \text{ m s}^{-1})$ and more symmetric 250 mb jet core at 45°N, with minimal meridional shear in the vicinity of 45° N. A comparison between the two cross-sections reveals the following aspects related to ENSO: (i) latitudinal displacements of the jet over the eastern Pacific and differing meridional shear in the latitudes of the baroclinic waves; (ii) increased middle- to upper-tropospheric baroclinity in the subtropics during El Niño in response to enhanced deep tropical convection; (iii) relatively cooler tropospheric temperatures at northern latitudes during La Niña; and (iv) a steeper slope of the PV tropopause in the vicinity of the jet core during El Niño. It should also be recognized that these aspects are not unique to ENSO. In other words, variability intrinsic to the extratropical atmosphere can bring about similar flow configurations, in the absence of ENSO-related tropical forcing.

The El Niño-related mean-flow anomalies are modulated by intra-seasonal fluctuations in tropical deep convection. During the El Niño of 1998, particularly intense convection occurred in the eastern tropical Pacific between 26 January and 7 February in coincidence with an especially strong subtropical jet in the eastern Pacific.

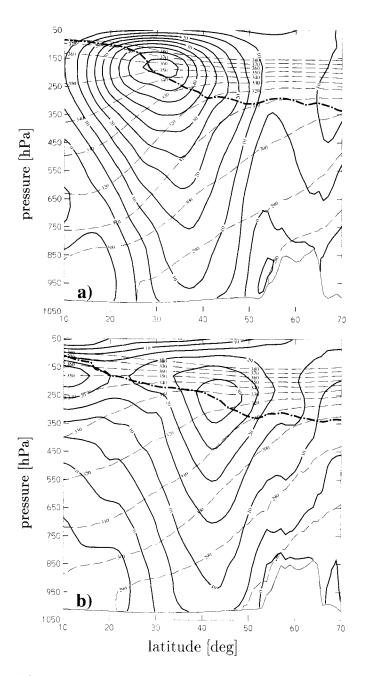


Figure 3. January–February time-mean meridional cross-sections at 130°W for 1998 (a); 1999 (b): zonal wind (5 m s⁻¹ intervals, solid lines); potential temperature (10 K intervals between 280 and 360 K, long-dashed lines); 2 potential-vorticity-unit tropopause (dot–dashed line) (European Centre for Medium-Range Weather Forecasts analyses).

M. A. SHAPIRO et al.

(b) Potential-vorticity wave characteristics (LC1 versus LC2) during an ENSO

Representative examples of upper-level PV waves from the 1997-99 ENSO are shown in Fig. 4. The example from El Niño (Fig. 4(a)) is a typical forward-breaking PV wave during an LC2 life cycle, as revealed in the colour-shaded 320 K PV surface. In contrast, the example from La Niña (Fig. 4(b)) represents a prominent LC1 rearwardbreaking PV wave on both the 320 and 340 K surfaces, including a narrowing filament of stratospheric PV extending into the subtropics. These two examples mirror both the theoretically idealized (e.g. Thorncroft et al. 1993) and observed (e.g. Fig. 2) life cycles. It is recognized that different meridional tilts of the upper-level PV ridge/trough axes (e.g. Figs. 2 and 4) are associated with significantly different meridional momentum fluxes. The PV fields shown in Fig. 4 portray well defined, but by no means atypical, examples of the LC2 (LC1) PV waves that occurred preferentially during the period of El Niño (La Niña). As a measure of this preference for a given type of baroclinic life cycle, we used 1200 UTC European Centre for Medium-Range Weather Forecasts (ECMWF) analyses to tabulate the number of events during the period 16 January through 28 February in 1998 and 1999, during which the eastern North Pacific (from the dateline to 120°W) was characterized by LC1 and LC2 PV distributions. The selection of LC1 versus LC2 events was determined from the sense of the PV wave breaking; anticylonic versus cyclonic, respectively. LC1 days were identified as those with PV maxima oriented SW to NE that extended well into the subtropics. LC2 days were those with zero to negative tilts in PV maxima. Another criterion for identifying LC1 versus LC2 characteristics was the relative amplitude and poleward extension of the negative PV anomalies flanking the PV maxima, i.e. greater negative anomalies to the west (east) for LC1 (LC2). The results for the 1998 El Niño were 26 days of LC2 PV signatures in association with 16 individual LC2 events, and 4 days with LC1 signatures in association with three individual LC1 events. During the 1999 La Niña, on the other hand, there were only 3 days and two events with LC2 PV signatures, while there were 27 days and seven events with LC1 signatures.

(c) Meridional eddy flux diagnostics

Thorncroft et al. (1993) showed significant differences in the poleward momentum and heat fluxes between idealized LC1 and LC2 experiments. Previous studies (notably, Trenberth and Hurrell 1994) have clearly shown the effects of differences in the timemean flow over the North Pacific on the momentum and heat fluxes associated with eddy-mean flow interactions. The importance of these interactions during a period of anomalous upper-level zonal flow over the east Pacific was shown by Mo et al. (1995). The preference for LC2 and LC1 life cycles during January-February 1998 and 1999, respectively (Fig. 4), led us to explore the possible link between their prevalence and the differences in eddy-mean flow interactions during the 1997–99 ENSO. For this purpose, we use the framework of 'localized' Eliassen-Palm (EP) fluxes (Trenberth 1986), which pertain to the effects of transient eddies on the local zonal flow. The two principal contributions to these fluxes tend to be the meridional fluxes of zonal momentum aloft, and of temperature in the low to middle troposphere. These contributions have been band-pass filtered (using the recursive Murakami technique (Murakami 1979), with a band from 2.5 to 8 days) and are compared for January-February 1998 and 1999 in Fig. 5. The 1998 El Niño featured poleward (positive) eddy momentum fluxes at 250 mb (Fig. 5(a)) that were distributed in a narrow (20°) belt along the time-mean jet axis (Fig. 1(a)), with maximum amplitude at 160°W. In contrast, during the 1999 La Niña, eddy momentum fluxes (Fig. 5(b)) bifurcated at (35°N, 170°W) with one

336

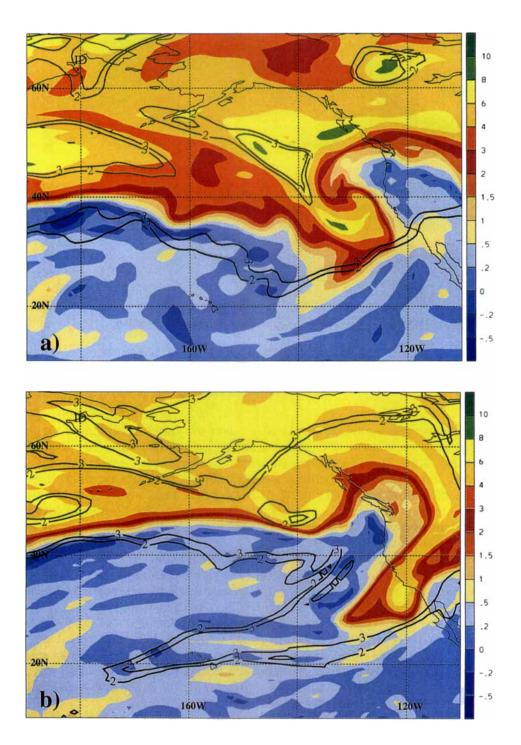


Figure 4. Potential vorticity at three isentropic levels for (a) 1200 UTC 6 February 1998 (El Niño); (b) 1200 UTC 5 February 1999 (La Niña). 300 K potential vorticity (PV) (green lines, 2 and 3 potential vorticity units (PVUs)); 320 K PV (colour shading, PVU as in colour bar); 340 K PV (black lines, 2 and 3 PVUs) (European Centre for Medium-Range Weather Forecasts analyses).

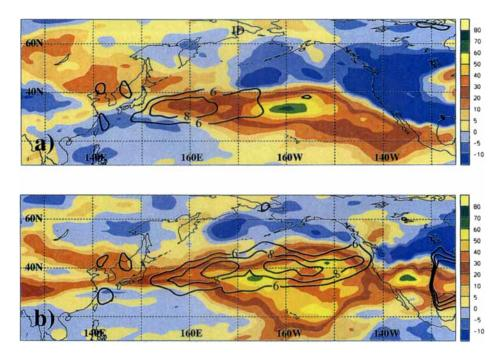


Figure 5. January–February time-mean, band-pass-filtered meridional eddy fluxes of 250 mb momentum and 925 mb temperature for 1998 (a) and 1999 (b). Momentum flux (m²s⁻², as in colour bar). Temperature flux: isolines at 6, 8, and 10 K m s⁻¹ (European Centre for Medium-Range Weather Forecasts analyses).

branch following the northward displaced jet over the eastern Pacific and the other extending well into subtropical latitudes, in the region of preferred anticyclonic wave breaking (Fig. 4(b)). There were also significant differences in low-level poleward eddy temperature fluxes in the two periods, the most notable being larger values over the eastern Pacific during La Niña (Fig. 5(b)). These larger amplitude temperature fluxes were in the region of enhanced surface anticyclones (not shown) associated with LC1 upper-level anticyclonic wave breaking. The differences between the two years extend across the US and northern Mexico.

Latitude-height cross sections for the longitude band 140-160°W provide a complementary perspective on the characteristics of the meridional fluxes of momentum and heat due to the transient eddies (Fig. 6). A comparison between the cross-sections for El Niño, 1998, and La Niña, 1999, (Figs. 6(a) and (b), respectively) reveals the following differences: (i) the meridional momentum flux featured a single upper-level maximum near 30°N in 1998 (Fig. 6(a)) versus two maxima between 25° and 40°N in 1999 (Fig. 6(b)); (ii) the meridional heat flux was weaker and decreased more rapidly with height during 1998 when LC2 predominated, than during 1999 when LC1 predominated. These results indicate a significantly different forcing of the time-mean flow by the eddies in the two phases of this ENSO.

We suggest that LC1 PV life cycles over the eastern North Pacific are often associated with Rossby wave propogation from the extratropical to tropical latitudes described by Kiladis (1998) and Matthews and Kiladis (1999), among others. This energy dispersion process typically begins with high-latitude (\sim 50°N) cyclogenesis east of Japan followed by downstream LC1 PV wave breaking in subtropical latitudes (as in Fig. 4(b)), culminating with enhanced convection at the inter-tropical convergence

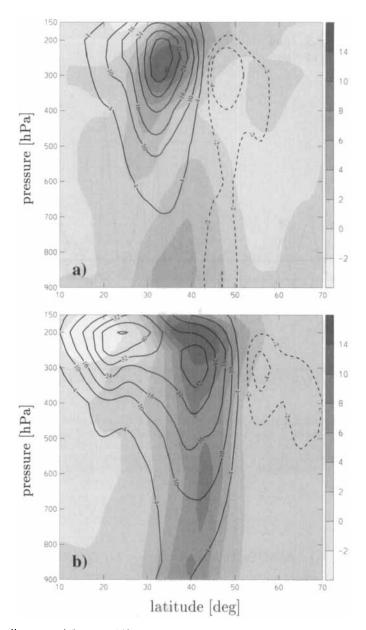


Figure 6. Zonally averaged (between 140 and 160°W) January–February time-mean, band-pass-filtered meridional eddy fluxes of temperature (K m s⁻¹, grey shading) and momentum (isolines at irregular intervals from -8 to 50 m²s⁻²) for 1998 (a) and 1999 (b). All fields are derived from European Centre for Medium-Range Weather Forecasts analyses.

zone. Matthews and Kiladis (1999) reported that high-to-low latitude Rossby wave propagation is suppressed during the El Niño phase of ENSOs. They found no cross-equatorial propagation of wave activity during the 1997–98 El Niño, which is consistent with our finding of very few (and weak) LC1 events.

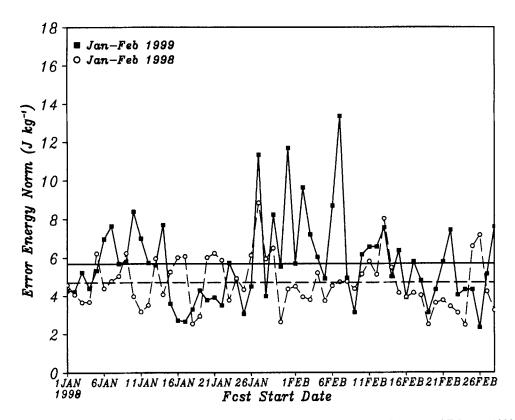


Figure 7. Comparison of 72 h forecast error over western North America during January and February 1998 (dash) and 1999 (solid). The error is measured using an energy-weighted sum of temperature, wind and pressure on all model levels from the surface to 150 mb. The verification region is 30–60°N, 100–150°W. Forecasts and verifying analyses (incorporating all available observational data) are produced using the Navy Operational Global Atmospheric Prediction System at T79L18 resolution.

(d) ENSO impact on short-range predictability

Another point of interest is the effect of ENSO on the predictability of atmospheric flows. Here we compare the error of 72 h forecasts during January and February of 1998 and 1999 made by the Navy Operational Global Atmospheric Prediction System (NOGAPS) using identical versions of the model and data assimilation system. The mean error of the forecasts verifying over western North America was 21% larger during 1999 than during 1998 (Fig. 7). A Kolmogorov-Smirnov test indicates that the forecast error was greater in 1999 than in 1998 with a confidence level of 93.9%. We have also considered just the 13-day periods between 26 January and 7 February of both years, when the LC2- and LC1-related flow anomalies were at peak intensity. The forecast errors were 55% larger during 1999, when LC1 predominated. This difference has a confidence level of 91.3%. This 13-day period in 1999 was marked by a strong ridging over the mid-Pacific with troughing along the west coast of North America. This suggests that predictability may be lower when strong anticyclonic wave breaking (a process not restricted to times of La Niña) occurs upstream of a forecast verification region. Finally, it is recognized that additional factors, such as the amplitude and area of initial analysis error sensitivities, impact on predictability.

340

INFLUENCE OF 1997-99 ENSO

3. FUTURE CONSIDERATIONS

This short contribution strongly suggests that anomalies in the time-mean environmental flow associated with El Niño and La Niña lead to preferential baroclinic life cycles over the eastern North Pacific that closely mimic the idealized LC2 and LC1 paradigms, respectively. We recognize that our results are based on only two years and are more suggestive than definitive. An obvious next step is to extend the present diagnostics and predictability studies to additional ENSO events. We suggest that future work could address the following topics: (i) the influence of LC1/LC2 wave-mean flow interactions on seasonal-mean ENSO circulation anomalies (e.g. Kok and Opsteegh 1985); (ii) ENSO modulation of downstream and upstream energy dispersion (e.g. Wernli et al. 1999); (iii) the ability of climate models currently used for seasonal and interannual predictions to resolve the characteristics of LC1/LC2 life cycles; and (iv) the possible modulation by ENSO of the location and amplitude of sensitive regions within which initial analysis errors strongly impact the 1-10-day predictability of weather events. If the latter effects are significant and systematic, ENSO forecasts could be used in the design of observing systems and strategies for improving 1-6-day numerical weather prediction over and downstream of the relatively data-sparse North Pacific Ocean.

ACKNOWLEDGEMENTS

The authors thank David N. Bresch for providing the band-pass filtering routine. We acknowledge the use of the National Centers for Environmental Prediction/National Center for Atmospheric Research re-analysis and the tools provided by NOAA's Climate Diagnostic Center in the production of Fig. 1, and analyses from ECMWF in the production of Figs. 3–6. We acknowledge and thank the US Office of Naval Research (N0001499F0068) for support of this collaborative research, contribution 2144 from NOAA/Pacific Marine Environmental Laboratory and contribution 729 from the Joint Institute for the Study of the Atmosphere and Ocean.

References

Barnston, G. and Smith, T. M.	1996	Specification and prediction of global surface temperature and precipitation from global SST using CCA. J. Clim., 9, 2660– 2697
Barsugli, J. J., Whitaker, J. S., Loughe, A. F., Sardeshmukh, P. D. and Toth, Z.	1999	The effect of the 1997/98 El Niño on individual large-scale weather events. Bull. Am. Meteorol. Soc., 80, 1399–1411
Bjerknes, J.	1969	Atmospheric teleconnections from the equatorial Pacific. Mon. Weather Rev., 97, 163-172
Davies, H. C., Schär, C. and Wernli, H.	1991	The palette of fronts and cyclones within a baroclinic wave devel- opment. J. Atmos. Sci., 48, 1666–1689
Horel, J. D. and Wallace, J. M.	1981	Planetary scale atmospheric phenomena associated with the Southern Oscillation. <i>Mon. Weather Rev.</i> , 109 , 813–829
Hoskins, B. J.	1990	Theory of extratropical cyclones. Pp. 63-80 in <i>Extratropical cy- clones, Palmén memorial volume</i> . Eds. C. W. Newton and E. O. Holopainen. Am. Meteorol. Soc.
Kiladis, G. N.	1998	Observations of Rossby waves linked to convection over the east- ern tropical Pacific. J. Atmos. Sci., 55, 321-339
Kok, C. J. and Opsteegh, J. D.	1985	On the possible causes of anomalies in seasonal mean circulation pattern during the 1982–83 El Niño event. J. Atmos. Sci., 42, 677–694
Langland, R. H. and collaborators	1999	The North Pacific Experiment (NORPEX-98): Targeted observa- tions for improved North American weather forecasts. <i>Bull.</i> <i>Am. Meteoral. Soc.</i> . 80 , 1363–1384

M. A. SHAPIRO et al.

Matthews, A. J. and Kiladis, G. N.	1999	Interactions between ENSO, transient circulation, and tropi convection over the Pacific. J. Clim., 12 , 3062–3086
Mo, K. C., Nogues-Paegle, J. and Paegle, J.	1995	Physical mechanisms of the 1993 summer floods. J. Atmos. S 52, 879–895
Murakami, M.	1979	Large-scale aspects of deep convective activity over the GA area. Mon. Weather Rev., 107, 994–1013
Sardeshmukh, P. D. and Hoskins, B. J.	1988	The generation of global rotational flow by steady idealized tra- ical divergence. J. Atmos. Sci., 45 , 1228–1251
Shapiro, M. and collaborators	1999	A planetary-scale to mesoscale perspective of the life cycles extratropical cyclones. Pp. 1228–1251 in <i>The life cycles</i> <i>extratropical cyclones</i> . Eds. M. A. Shapiro and S. Gron Am. Meteorol, Soc.
Simmons, A.	1999	Numerical simulations of cyclone life cycles. Pp. 123–137 in 7 life cycles of extratropical cyclones. Eds. M. A. Shapiro a S. Gronas. Am. Meteorol. Soc.
Thorncroft, C. D., Hoskins, B. J. and McIntyre, M. E.	1993	Two paradigms of baroclinic-wave life cycle behaviour. Q. J. Meteorol. Soc., 119, 17–55
Toth, Z., Szunyogh, I., Majumdar, S., Morss, R., Etherton, B., Bishop, C. and Lord, S.	2000	'Targeted observations at NCEP: Toward an operational imp mentation'. Pp. 186–193 in proceedings of the Fourth Sy posium on Integrated Observing Systems, 10–14 Janua 2000, Long Beach, CA. Am. Meteorol. Soc.
Trenberth, K. E.	1986	An assessment of the impact of transient eddies on the zonal fl during a blocking episode using localized Eliassen-Palm f diagnostics. J. Atmos. Sci., 43, 2070–2087
Trenberth, K. E. and Hurrell, J. W.	1994	Decadal atmosphere-ocean variations in the Pacific. Clim. Dy

- Trenberth, K. E., Branstator, G. W., 1998 Karoly, D., Kumar, A., Lau, N.-C. and Ropelewski, C. Wernli, H., Shapiro, M. A. and Schmidli, J.
- 1999

- ical
- ci.,
- ΤE
- op-
- of of ias.
- The and
- *R*.
- ole-/mary
- low lux
- yn., 9, 303–319
 - Progress during TOGA in understanding and modeling global teleconnections associated with tropical sea surface temperatures. J. Geophys. Res., 103, 14291-14324
- Upstream development in idealized baroclinic wave experiments. Tellus, 51A, 574–587

342